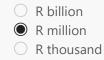
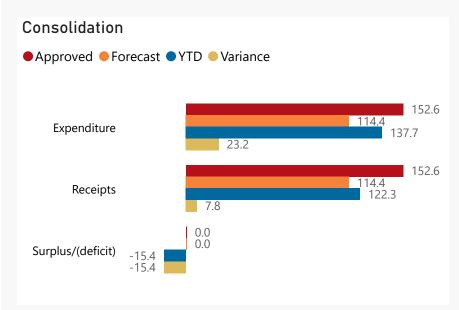
## Overview - Public Entities Quarterly Reporting

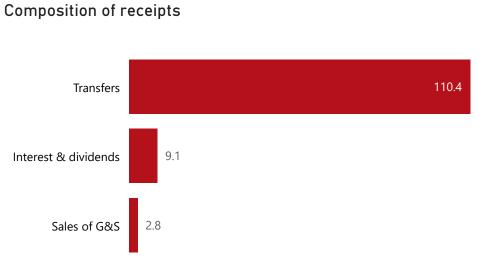
Approved receipts
Approved spending
152.6 80.1%
152.6 90.2%

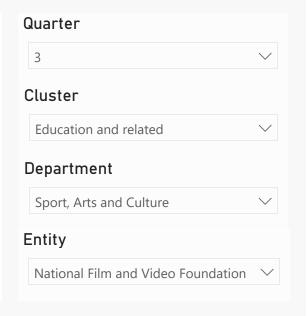
Surplus/(deficit)
0.0

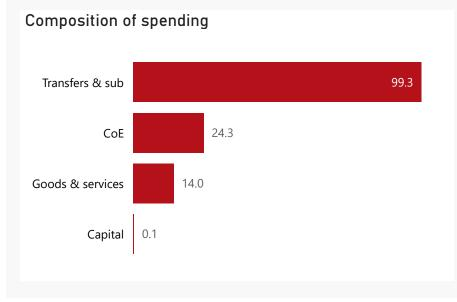


















### **Public Entities Receipts**

Approved sales of G&S

Approved transfers

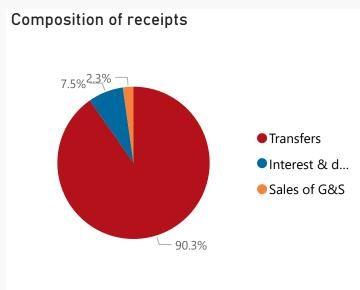
(Blank) 0.0% 75.0%

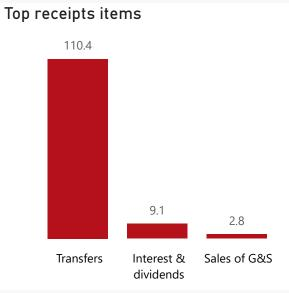
147.2

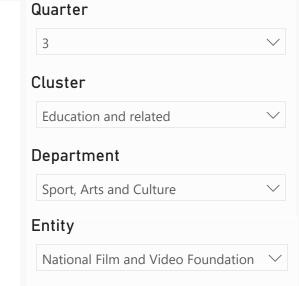


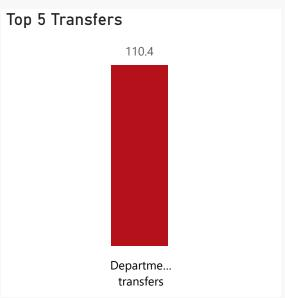


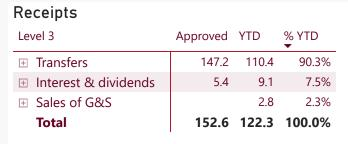












# **Public Entities Spending**

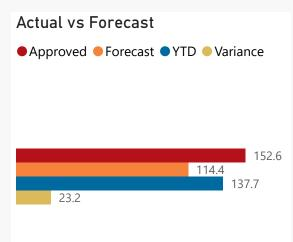
Approved CoE 36.3 66.9%

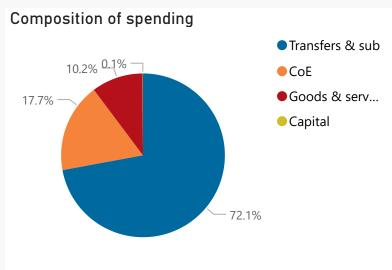
Approved G&S 1.9 732.5%

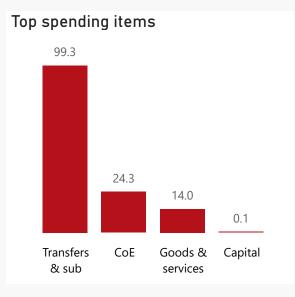
Approved transfers 114.3 86.8%

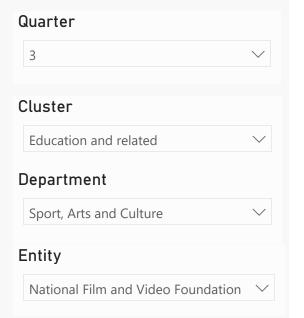
R billion
R million
R thousand











### Capital assets

YTD Forecast

0.1 Machinery an...

### **Spending**

Level 3	Approved	YTD	% YTD ▼
	114.3	99.3	72.1%
⊕ CoE	36.3	24.3	17.7%
⊕ Goods & services	1.9	14.0	10.2%
		0.1	0.1%
Total	152.6	137.7	100.0%