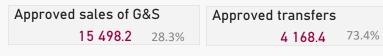
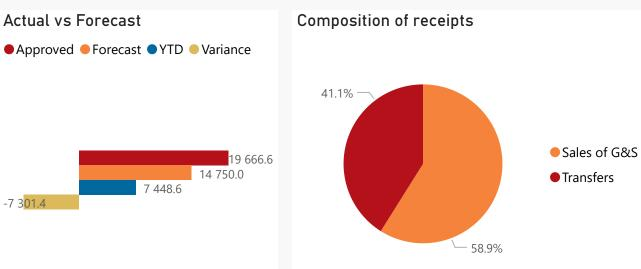
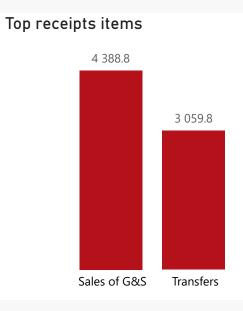


Public Entities Receipts





Receints

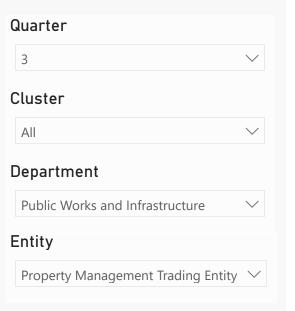


O R billion

R million

O R thousand





Top 5 Transfers

-7 3<mark>01.4</mark>

Actual vs Forecast

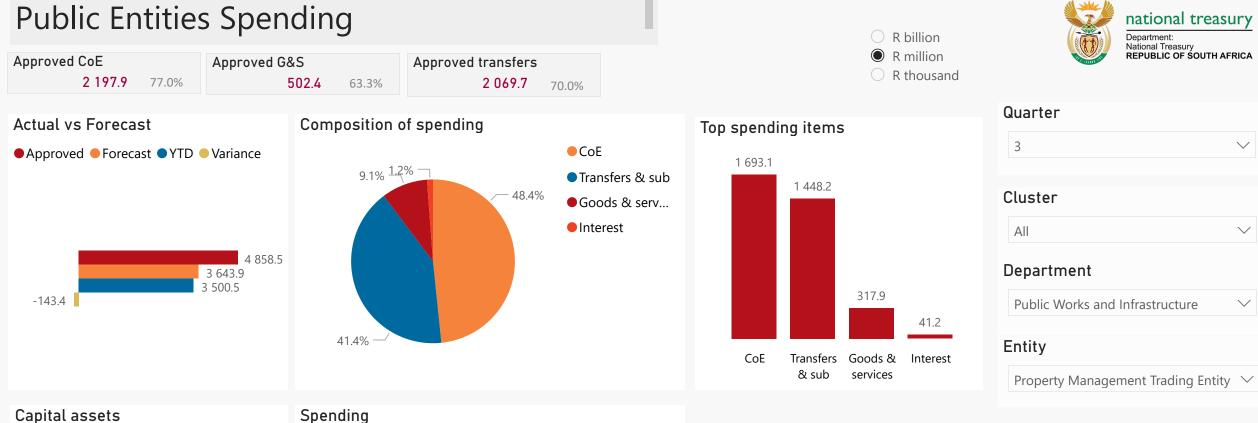
3 059.8

7 448.6



Total	19 666.6	7 448.6	100.0%
∃ Transfers	4 168.4	3 059.8	41.1%
∃ Sales of G&S	15 498.2	4 388.8	58.9%
Level 3	Approved	YTD	% YTD
Receipts			

Departme... transfers



Approved YTD

2 069.7

502.4

88.5

2 197.9 1 693.1

1 448.2

4 858.5 3 500.5 100.0%

317.9

41.2

% YTD

48.4%

41.4%

9.1%

1.2%

Level 3

🗄 CoE

∃ Interest Total

∃ Transfers & sub

∃ Goods & services

Capital assets