
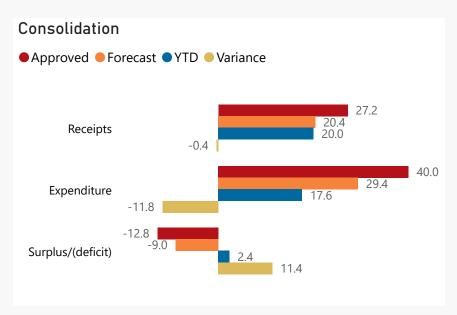
Overview - Public Entities Quarterly Reporting

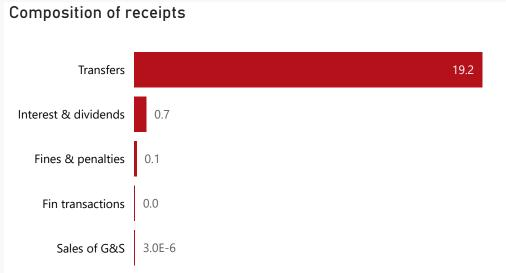
Approved receipts Approved spending 27.2 73.6% 40.0 44.1%

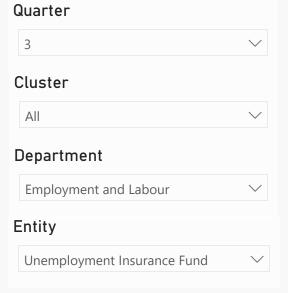
Surplus/(deficit)
-12.8

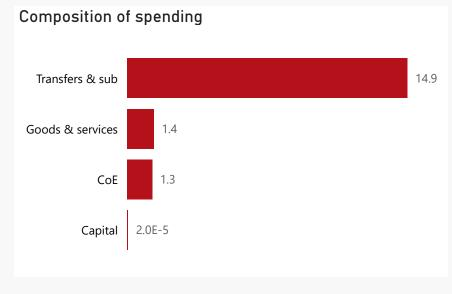


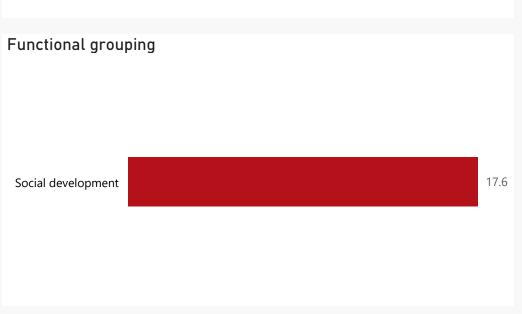


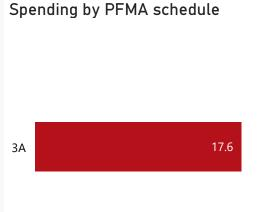












Public Entities Receipts

Approved sales of G&S

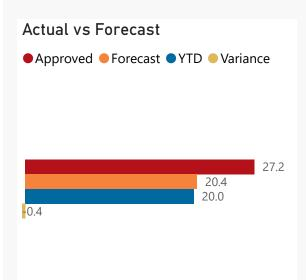
Approved transfers

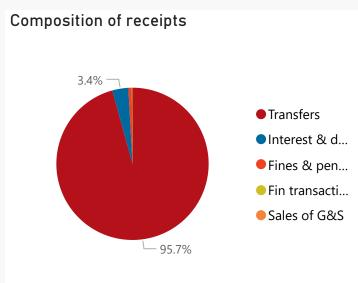
4.9E-6 61.8%

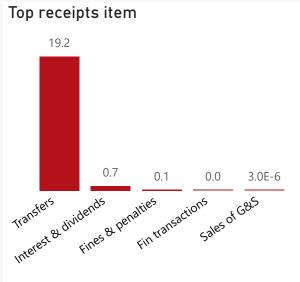
25.5 75.2%

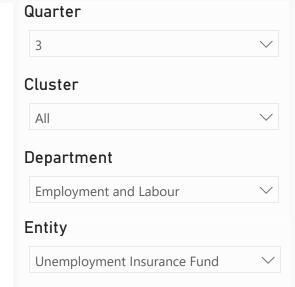
R billionR millionR thousand

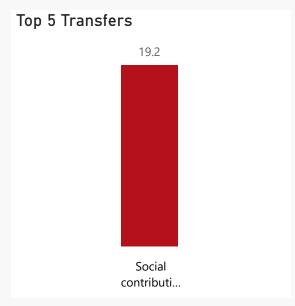


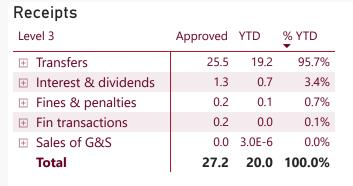










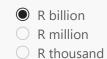


Public Entities Spending

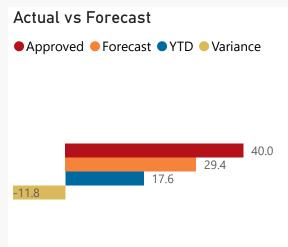
Approved CoE 2.5 52.6%

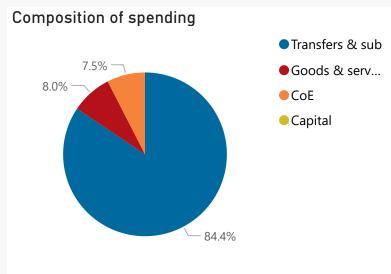
Approved G&S 3.1 45.1%

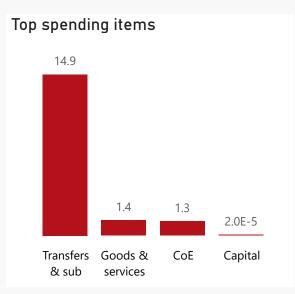
Approved transfers 33.1 45.0%

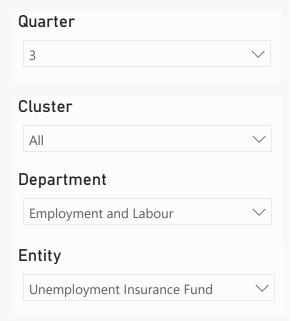












Capital assets

●YTD ●Forecast

Machinery an...

Spending

Level 3	Approved	YTD	% YTD ▼
	33.1	14.9	84.4%
⊞ Goods & services	3.1	1.4	8.0%
⊕ CoE	2.5	1.3	7.5%
	1.3	2.0E-5	0.0%
Total	40.0	17.6	100.0%