Overview - Public Entities Quarterly Reporting

R billion
R million
R thousand

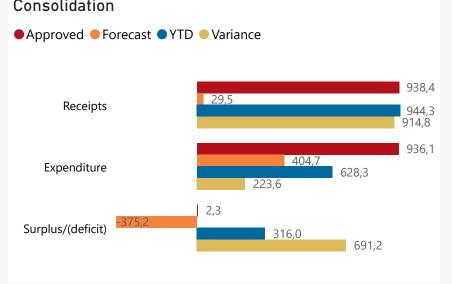


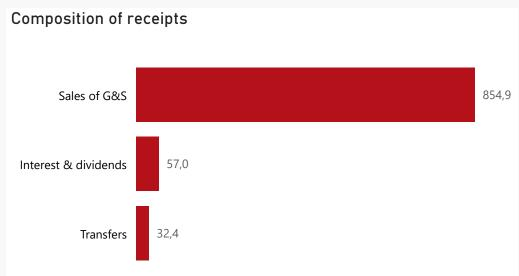
Approved receipts
938,4 100,6%

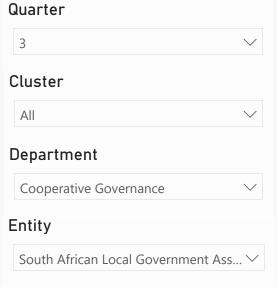
Approved spending 936.1 67,1%

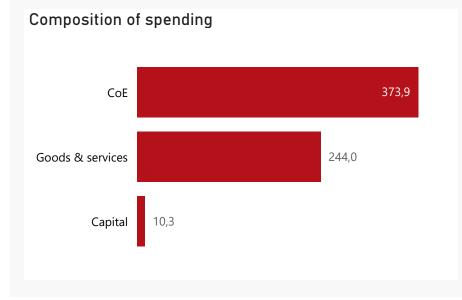
Surplus/(deficit)
2,3



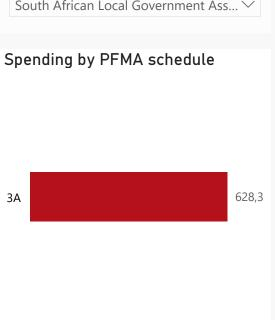












Public Entities Receipts

Approved sales of G&S

Approved transfers

(Blank) (Blank)

(Blank) (Blank)

R billionR millionR thousand



| Astroduce Ferresch | Commonition of manipus | Ton an estimate taxons | Quarter |
|--------------------|--|------------------------|---|
| Actual vs Forecast | Composition of receipts | Top receipts items | Cluster All Department Cooperative Governance Entity South African Local Government Ass |
| Top 5 Transfers | Receipts Level 3 Approved YTD % YTD Total | | |

Public Entities Spending

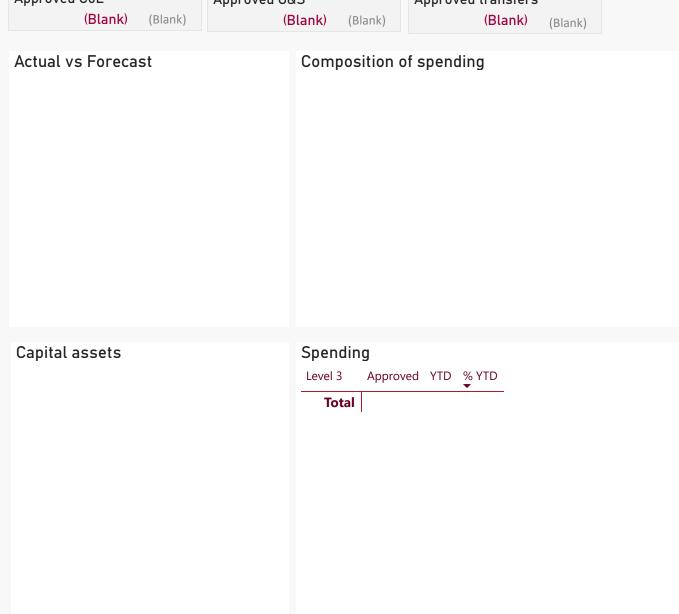
Approved CoE Approved G&S

Approved transfers



Top spending items





Quarter 3 Cluster All Department Cooperative Governance Entity South African Local Government Ass... \vee