Overview - Public Entities Quarterly Reporting

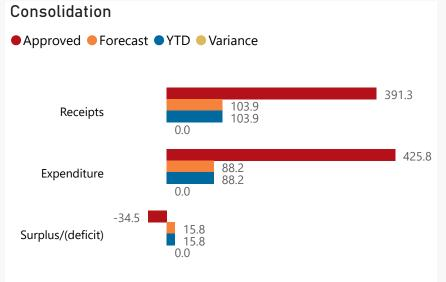
O R billion R million R thousand

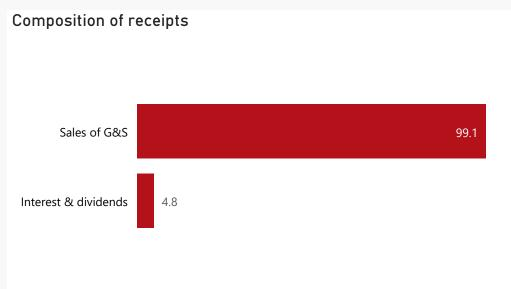


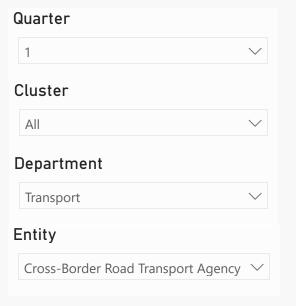
Approved receipts 391.3 26.6%

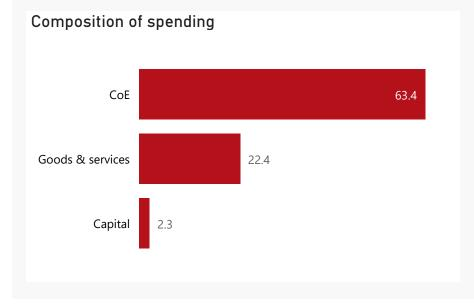
Approved spending 425.8 20.7% Surplus/(deficit) -34.5
















Spending by PFMA schedule


Public Entities Receipts

Approved sales of G&S 377.9 26.2%

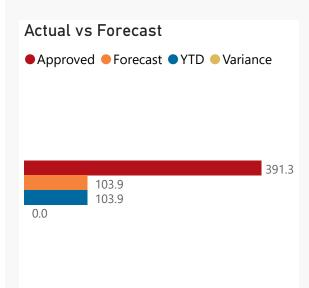
Approved transfers

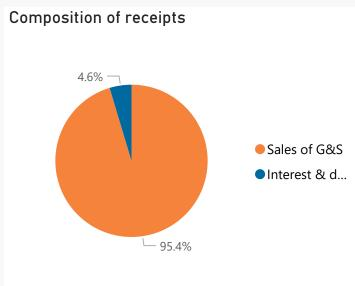
(Blank)

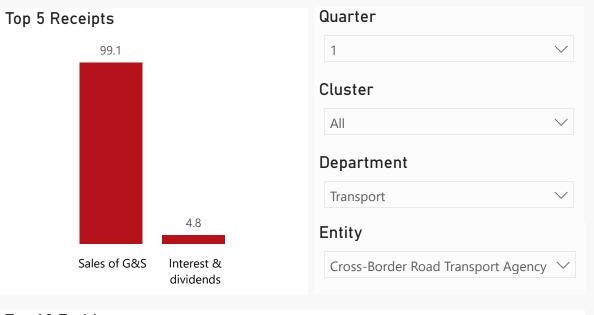
(Blank)











Top 5 Transfers

Receipts			
Level 3	Approved	YTD	% YTD ▼
	377.9	99.1	95.4%
	13.4	4.8	4.6%
Total	391.3	103.9	100.0%



Cross-Border Road Transport Agency 103.9

Public Entities Spending

Approved CoE 274.4 23.1%

Approved G&S 100.1 22.4%

Approved transfers 782.5 26.6%

